B.6 Payroll Deductions

Essential Question How can you read a payroll

earnings statement?

1 ACTIVITY: Reading a Payroll Earnings Statement

Work with a partner. Talk about each entry on the payroll statement. Do you understand each entry?

a. How much does John get paid per hour?

b. How often does John get paid?

c. How many paychecks has John received so far in 2012?

d. How is the gross pay related to the net pay?

e. How much does John pay for:

federal income tax?

• Social Security tax?

Medicare tax?



NAM John	_	PAY ENDING	i PAY D	PAY DATE		RTMENT	NET PAY	
EARNINGS STATEMENT HOURS RATE AMOUNT		05/18/12 05/		8/12		312	983.87	
		PAYROLL TAX WITHHELD						
80 17.5	0 1400.00	FEDERAL 192.85	SOC. SEC. 83.70	HEALTH		MEDICARE 19.58	^{401K} 70.00	
		YEAR TO DATE						
14,000.00	1400.00	1928.50	SOC. SEC. 837.00	HEALTH 500		MEDICARE 195.80	401K 700.00	
					312	12789		
PAY EXACTLY	***Nine Hur	ndred Eighty	Three and	87/100°	***	DC	DLLARS	
PAY TO THE ORDER OF	John Doe Street Add Your City, V			BAN CITY, STA	K NAME TE, ZIP (ODE	***983.87	
	Tour City,	USA		_5	Susc	un Flo	rencia	

2

ACTIVITY: Federal Income Tax Rates

Work with a partner. Use the table to find the federal income tax for 2008 for the given taxable income.

a. \$7982.00

b. \$26,500.00

c. \$54,780.00

d. \$125,348.40

e. \$235,893.70

f. \$356,789.00

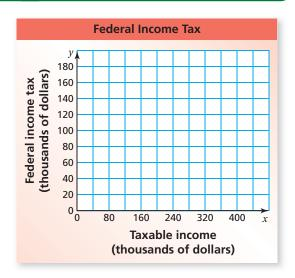
Filing Status	: Single		
If taxable income i	s between	Tax bracket is:	Federal income tax is:
\$0 and	\$8,024	10%	10% of the income over \$0
\$8,025 and	\$32,549	15%	\$802.50 plus 15% of the income over \$8,025
\$32,550 and	\$78,849	25%	\$4,481.25 plus 25% of the income over \$32,550
\$78,850 and	\$164,549	28%	\$16,056.25 plus 28% of the income over \$78,850
\$164,550 and	\$357,699	33%	\$40,052.25 plus 33% of the income over \$164,550
\$357,700 and	Above	35%	\$103,791.75 plus 35% of the income over \$357,700

3

ACTIVITY: Federal Income Tax Rates

Work with a partner.

- **a.** Make a scatter plot of the data in Activity 2.
- **b.** Federal income tax is called a *graduated tax*. What does this mean?
- c. Graduated income tax graphs are not linear. Does the graph show a linear pattern?



What Is Your Answer?

4. IN YOUR OWN WORDS How can you read a payroll earnings statement?



Use what you learned about payroll deductions to complete Exercises 3–5 on page A46.



Key Vocabulary

gross pay, p. A44 net pay, p. A44 payroll statement, p. A44

Study Tip

Other deductions, such as health insurance, may appear on a payroll statement.

The amount of money earned by an employee during a pay period is called **gross pay**. Several deductions are made from an employee's gross pay. Here are some of the deductions that are required by U.S. law.

- *Federal income tax* A tax based on an employee's earned income that is paid directly to the U.S. federal government.
- *Social Security tax* A tax used to fund the Social Security system, which provides benefits mainly for retired workers.
- Medicare tax A tax used to fund Medicare, which is a medical plan administered by the federal government mainly for people age 65 and older.

The amount of money that an employee receives after all the deductions have been made is called **net pay**. A **payroll statement** shows the gross pay, the deductions, and the net pay.

EXAMPLE

Reading a Payroll Statement

According to the payroll statement, how often does Cara get paid?

NAME Cara Jimenez		PAY ENDING	PAY D	PAY DATE		ARTMENT	NET PAY
EARNINGS STATEMENT HOURS RATE AMOUNT				0/12		M	1845.39
168 14.50	0 2436.00	FEDERAL 170.94	soc. sec. 143.55	HEALTH 120	INS. 2.75	MEDICARE 33.57	^{401K} 121.80
YTD GROSS PAY 14,616.00	GROSS PAY 2436.00	federal 1025.64	soc. sec. 861.30	HEALTH	INS.	MEDICARE 201.42	401K 730.80
				PAYRO	DEPT	ск 9	
PAY EXACTLY		OUSAND EIG /E and 39/10		RED		DC	DLLARS
PAY TO THE ORDER OF	Cara Jimer 314 Pi Circ Mathville,	ele		CITY, STA	,	CODE *	**1845.39 Pascal

The paycheck is for 168 hours and is dated for the end of June.

So, you can conclude that Cara is paid once per month.

On Your Own



- 1. What is Cara's hourly wage?
- 2. What is the difference between Cara's gross pay and net pay?
- 3. How much does Cara pay annually for health insurance?

A 401(k) plan is an optional retirement savings plan offered by some companies to their employees. The amount an employee can contribute toward a 401(k) plan is limited by U.S. law. The amount of money in a 401(k) is not taxed until it is withdrawn.

EXAMPLE 2 Analyzing a Payroll Statement

MENT NET PAY

1 1845.39

D EDICARE 33.57

EDICARE 201.42

A01K
730.80

In Example 1, what percent of Cara's gross pay is put in her 401(k)? Divide the amount put in her 401(k) by her gross pay.

$$\frac{\text{amount put in 401(k)}}{\text{gross pay}} = \frac{121.80}{2436.00} = 0.05 = 5\%$$

5% of her gross pay is put in her 401(k).

Social Security and Medicare taxes are calculated after the health insurance amount is subtracted from the gross pay. Federal income taxes are calculated after the health insurance amount *and* the 401(k) contribution are subtracted from the gross pay.

EXAMPLE 3 Finding Tax Percents

a. What percent does Cara pay for Social Security tax?



Divide the amount of Social Security tax by the difference of her gross pay and health insurance amount.

$$\frac{\text{Social Security tax}}{\text{gross pay - health insurance}} = \frac{143.55}{2436.00 - 120.75} = \frac{143.55}{2315.25}$$

$$\approx 0.062 = 6.2\%$$

Cara pays 6.2% for Social Security tax.

b. What percent does Cara pay for federal income tax?



Divide the amount of federal income tax by the difference of her gross pay and the sum of the health insurance amount and 401(k) contribution.

$$\frac{\text{federal income tax}}{\text{gross pay} - [\text{health insurance} + 401(k)]} = \frac{170.94}{2436.00 - 242.55}$$

$$\approx 0.078 = 7.8\%$$


• Cara pays 7.8% for federal income tax.

On Your Own



- **4.** Cara changes her 401(k) contribution to 8% of her gross pay. How much will Cara put in her 401(k) each month?
- **5.** What percent does Cara pay for Medicare tax?

B.6 Exercises





Vocabulary and Concept Check

- **1. REASONING** Is the net pay *sometimes*, *always*, or *never* greater than the gross pay? Explain.
- **2. REASONING** Why do you think the amount of money an employee can contribute toward a 401(k) plan is limited by U.S. law?



Practice and Problem Solving

In Exercises 3–5, use the table in Activity 2 to find the federal income tax for a person who had the given amount of taxable income.

3. \$10,500.00

4. \$58,435.00

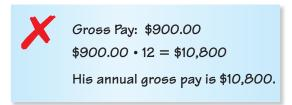
5. \$6120.75

In Exercises 6–12, use the payroll statement.

NAME Al Smith		PAY ENDING PA		DATE	DEPARTMENT		NET PAY	
EARNINGS STATEMENT HOURS RATE AMOUNT		04/20/12 04		0/12		216	671.85	
		PAYROLL TAX WITHHELD						
72 12.50	0 900.00	FEDERAL 97.62	SOC. SEC. 53.11	HEALTH	I INS. .40	MEDICARE 12.42	401K 21.60	
		YEAR TO DATE						
7200.00	900.00	780.96	soc. sec. 424.88	HEALTH	INS. '.20	MEDICARE 99.36	401K 172.80	
PAY EXACTLY	***SIX HUN 85/100***	IDRED SEVE	NTY ONE		DEPT 216	: CHECK N		
PAY TO THE ORDER OF	Al Smith 983 Any St My Town,		CITY, STATE, ZIP CODE AMOUNT ***671.85 Lowsa Fermat					

1 6. What is Al's hourly wage?

- **7.** How often does Al get paid?
- **8.** What is Al's gross pay for April?
- **9.** What is Al's annual net pay?
- **10.** How many paychecks has Al received so far in 2012?
- **11.** What is the difference between Al's gross pay and net pay?
- **12. ERROR ANALYSIS** Describe and correct the error in finding Al's annual gross pay.



In Exercises 13–15, use the payroll statement on page A46.

- 2 3 13. What percent does Al pay for Social Security tax?
 - **14.** What percent does Al pay for Medicare tax?
 - **15.** What percent does Al pay for federal income tax?
 - **16. PROJECT** The table shows the federal income tax brackets for 2008.

Filing Status: Head of Household				
If taxable income is between			Tax bracket is:	Federal income tax is:
\$0	and	\$11,449	10%	10% of the income over \$0
\$11,450	and	\$43,649	15%	\$1,145 plus 15% of the income over \$11,450
\$43,650	and	\$112,649	25%	\$5,975 plus 25% of the income over \$43,650
\$112,650	and	\$182,399	28%	\$23,225 plus 28% of the income over \$112,650
\$182,400	and	\$357,699	33%	\$42,755 plus 33% of the income over \$182,400
\$357,700	and	Above	35%	\$100,604 plus 35% of the income over \$357,700

- **a.** Use the Internet to research the federal income tax brackets for the current year. Make a table similar to the one above.
- **b.** Describe the change in the federal income tax from 2008 to the current year for each tax bracket.
- c. Compare the federal income tax for 2008 and the federal income tax for the current year for a person whose taxable income was \$30,000.
- 17. STATE TAXES In addition to federal income tax, you may have to pay state income tax. Use the Internet to research the income taxes for Colorado, Florida, and Massachusetts. Which state has the lowest income tax? the highest income tax?
- Your annual gross pay is \$32,400. Five percent of your gross pay is put in your 401(k) and 7% pays for health insurance. You pay 15% for federal income tax. What amount of federal income tax do you pay?



Fair Game Review What you learned in previous grades & lessons

Evaluate the expression.

19.
$$3^{-1} \cdot 3^2$$

20.
$$5^0 \cdot 5^3$$

20.
$$5^0 \cdot 5^3$$
 21. $\frac{7^2 \cdot 7^{-4}}{7^{-5}}$ **22.** $\frac{6^{-1} \cdot 6^2}{6^3}$

22.
$$\frac{6^{-1} \cdot 6^2}{6^3}$$

23. MULTIPLE CHOICE Which inequality represents "20 is less than a number x"? Ž

B
$$20 \ge x$$

©
$$20 \le x$$

D
$$20 < x$$